

MDA Protocol for Assessment and Non-Opioid Management of Oral/Facial Pain July 2017

MDA Opioid Task Force: Dr. John Wainio, Chair, General Dentistry Dr. Frederick Nolting, General Dentistry Dr. Nathan Pedersen, General Dentistry Mrs. Majda Hodzic, DH, BS, Staff

DDS/ DMD Contributing Reviewers: Dr. Gene Altiere, Periodontics Dr. Leon Assael, Oral Surgery Dr. Matt Hutchinson, Oral Surgery Dr. Kimberly Lindquist, Endodontics Dr. Gary Madison, General Dentistry Dr. Linda Maytan, Public Health Dr. Anthony Michelich, Periodontics Dr. Michael Miskovich, MDA Board of Trustees Dr. Richard Nadeau, Comprehensive Care Dr. Duncan Puffer, Oral Surgery Dr. Sheila Riggs, Primary Dental Care Dr. Todd Theirer, General Dentistry Dr. Harold Tu, Oral Surgery

Additional Contributing Reviewers: Dr. Michael O'Neil, Pharm. D. Drug Diversion, Substance Abuse and Pain Management Consultant Knoxville, TN

Charles Reznikoff, MD Addiction Medicine Hennepin County Medical Center Minneapolis, MN

Dr. Paul A. Moore DMD, PhD, MPH Professor, Pharmacology and Dental Public Health Pittsburgh, PA Ms. Bridgett Anderson, LDA, MBA Executive Director Minnesota Board of Dentistry St. Paul, MN

Mrs. Merry Jo Thoel, MPH Oral Health Director Minnesota Deparment of Health St. Paul, MN

MDA Protocol for Assessment and Non-Opioid Management of Oral/Facial Pain

Statement of Intent

This protocol was developed to provide guidance on the assessment and Non-Opioid management of dental pain, provide alternatives to opioid use, and to support the ongoing education of dental providers regarding managing oral and facial pain in a dental clinic setting. This clinical protocol was developed by a dentist volunteer work group and is provided as an educational tool based on an assessment of the current scientific and clinical information and accepted approaches to treatment. This protocol is focused on management of acute oral/facial pain utilizing accepted approaches to treatment in order to treat underlying dental morbidity. Unlike some medical conditions in which the underlying cause of pain cannot be diagnosed and treated, dentists can use pain indicators, symptoms and diagnostic methods to effectively diagnose and treat the underlying cause of the pain, often resulting in the ability to address the pain and obtain relief without the use of prescription opioids or other narcotics. Although acute oral/facial pain is an unpleasant experience for the patient, it can be useful in motivating the patient to seek treatment for the underlying oral/facial problem, and also a viable diagnostic indicator, that does not result in death. However, there are deaths that have been caused by dental conditions where the underlying morbidity is not diagnosed and treated, and there have also been many deaths attributed to abuse, misuse and diversion of prescription opioid medications. Patient care and treatment should always be based on a clinician's independent medical judgement given the individual clinical circumstances for each patient. Dental treatment and pain management recommendations can vary in specific patient care scenarios and the intent of this protocol is not to be fixed in nature or determine the required standard of care regarding the dental pain management.

Background

Opioid abuse, misuse and diversion are a serious problem. A disturbing trend has developed; compromising patient and public safety as prescriptions for opioid pain medications have been rapidly increasing. The abuse, misuse and diversion of opioid medications have now reached epidemic proportions in MN and throughout the United States. Prescription opioid medications are no longer considered a safe, low-risk option for relief of moderate to severe acute pain. In response, the Minnesota Medical Association, the Minnesota Dental Association and other key medical stakeholders have been working to address this issue. In 2013, MDA worked as part of a group facilitated by the Institute for Clinical Systems Improvement (ICSI) to develop a comprehensive "Acute Pain Assessment and Opioid Prescribing Protocol". The protocol was completed by the work group, reviewed by ICSI's Committee on Evidence-Based Practice and published in January 2014. The MDA was well represented throughout the protocol development and is recognized with authorship, along with a diverse group of medical providers and ICSI staff.

On September 15, 2015 ICSI welcomed the Minnesota Dental Association to a new pain guideline workgroup. A representative cross-section of medical clinicians who deal with management of pain in the practices was selected along with pharmacy and dentistry. They met between September 15, 2015 and August 15, 2016. After further refinement, the ISCI Pain: Assessment,

Non-Opioid Treatment Approach and Opioid Management (ICSI Pain) guideline was completed September 2016. This guideline will replace the existing ICSI acute pain assessment and opioid prescribing protocol, and the ICSI guidelines for assessment and management of chronic pain.

The new ICSI Pain guideline, present recommendations based on evidence and careful consideration of the patient and public safety with a goal of understanding pain, dealing with its underlying cause and optimizing the functional status of the patient in pain.

One main goal is more serious consideration of risks and benefits associated with every dose and prescription given for opioid medications.

The Minnesota Dental Association Opioid Task Force reviewed the new ICSI Pain guideline and enthusiastically supports the ICSI work group recommendations.

Preface

The Minnesota Dental Association Task Force recommends use of the ICSI Pain guideline as a primary reference by dental clinicians who treat patients with oral/facial pain. In addition, the original Minnesota Dental Association protocol for assessment and treatment of oral/facial pain is updated to interface with the current ICSI Pain guideline.

The current Minnesota Dental Association protocol will concentrate on NON-OPIOID management of oral/facial pain, and will refer all consideration of opioid prescription to the ICSI Pain guideline, CDC Guidelines for Prescribing Opioids in Chronic Pain, the Minnesota Department of Human Services Opioid Prescribing Protocol, or Safe Opioid Prescribing for Acute Dental Pain guidelines among others. The following algorithm recommends a major change from conventional opioid prescribing practices. The new standard must be based on recognition of significant patient and public safety realities that opioids pose for our entire population.

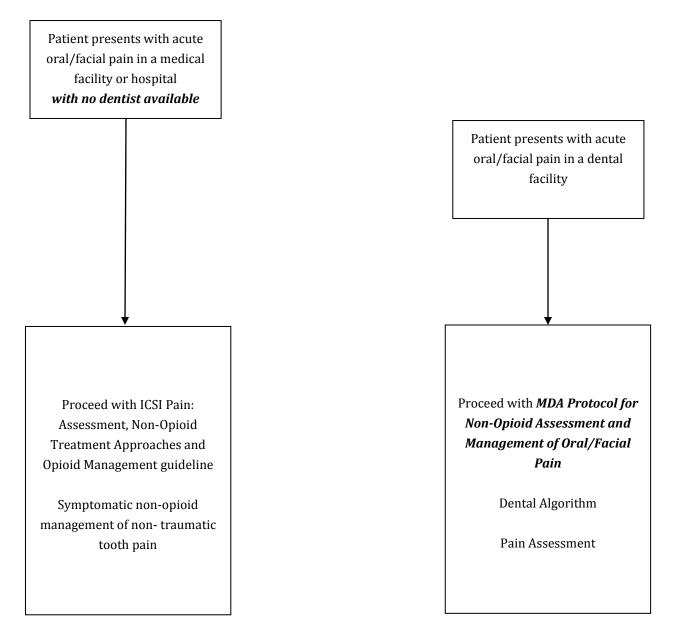
This protocol is based on two cornerstone principals of all medical and dental practices ---Beneficence (do good) and Non Maleficence (do no harm). The profession of dentistry is privileged to offer effective, safe, and compassionate Non Opioid pain relief along with dental treatment of conditions that underlay the pain.

The following stand-alone protocol for pain assessment and non-opioid management of acute oral/ facial pain has been developed. The highest priority is given to patient safety, public safety, and reducing legal and ethical risks faced by dentists when using opioids for pain management. The protocol recognizes a possible need for symptomatic pain management prior to, and following definitive treatment of the cause of oral/ facial pain. Opioids prescribed "to go" are seldom an optimal choice because of the availability of effective non-opioid pain relief options and the multi-faceted risks; including to the patient, to the public (through diversion and abuse) and to the dentist.

-Dr. John Wainio, MDA Opioid Task Force

MDA Acute Orofacial Pain Assessment and Opioid Prescribing Protocol

MAIN ALGORITHM



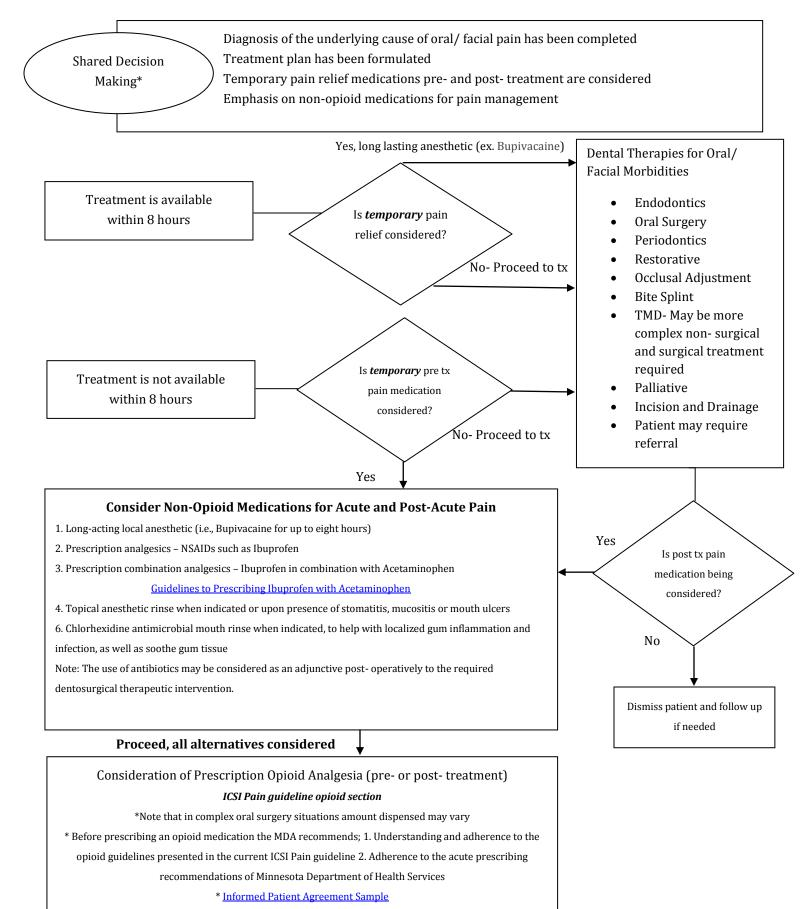
MDA Acute Orofacial Pain Assessment and Opioid Prescribing Protocol DENTAL ALGORITHM

Brief Pain Assessment (To include emergent use of local anesthetic if clinical situation dictates) **Comprehensive Pain Assessment** Etiology and nature of pain Appropriate diagnostic aids Medical history including past and current opioid use Consider query of MN Prescription Drug Monitoring Program or call patients pharmacist to discuss **Conclude Diagnosis** Is the Discuss patient • treatment being Is the pain Does the patient No Yes Yes plan with the treated related to have chronic patient for underlying pain? Obtain chronic chronic Informed pain by pain? * No Consent PCP? Yes Proceed with No **Treatment** Is the patient being and Risk treated for chronic pain by Primary Care Assessment Acute exacerbation of existing chronic Provider (PCP)? Algorithm pain* Consult the patient's pain care • Yes No plan prior to prescribing any medications. New diagnosis unrelated to chronic pain* Consider collaborating with the Consult the patient's care plan or prescribing clinician clinician managing the prior to prescribing any additional medications. patient's chronic pain care Consider collaborating with the clinician managing the plan, an interdisciplinary team patient's chronic pain care plan, an interdisciplinary or available resources to team or available resources to provide appropriate pain provide appropriate chronic management. pain management. For optimal safety, avoid prescribing long-acting and/or Check MN Prescription Drug higher dosages in patients chronically using opioids. Monitoring Program or pharmacist for history of opioid prescriptions.

After consideration of chronic pain proceed to conclusion of diagnosis and treatment plan if

appropriate. *Annotations from the comprehensive assessment and pain management will be used when applicable to chronic pain situation

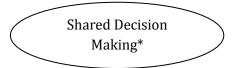
NON- Opioid TREATMENT AND Opioid RISK ASSESSMENT ALGORITHM Acute Orofacial Pain Assessment and Opioid Prescribing Protocol TREATMENT AND RISK ASSESSMENT ALGORITHM



* Chart of Commonly Known Opioid Medications

MDA Acute Orofacial Pain Assessment and Opioid Prescribing Protocol

Notes:



*To take place between dentist and patient: A full discussion of the risks and benefits of treatment and consideration of patient values and preferences should be included. <u>More from ICSI on Shared Decision Making</u>

Resources for Providers:

Pain: Assessment, Non-Opioid Treatment Approaches and Opioid Management by ICSI

CDC Guidelines for Prescribing Opioids in Chronic Pain

Drug and Alcohol Abuse in Minnesota a Biennial Report to the Legislature 2016

Search and Rescue - Resource from Partnership for Drug Free Kids

Overprescribing of Antibiotics by Emergency Departments

Statewide Initiatives

Minnesota Department of Human Services Opioid Prescribing Work Group

Minnesota State Substance Abuse Strategy

Opioid and Substance Abuse Education for Dentists

The ADA has sponsored several <u>free continuing education webinars</u> available through the Prescribers' Clinical Support System for Opioid Therapies (PCSS-O)—to gain knowledge about opioid prescribing and substance use disorders.

Tips for dentists: when a patient *CALLS* you in pain- <u>Telephone Triage</u>

Resources for Non- Opioid Pain Management NSC Efficacy of Pain Medication

NSC NSAID's are stronger pain medications than opioids

Treating Patients with Substance Use Disorders Safe Opioid Prescribing for Acute Dental Pain

SAMHSA Screening, Brief Intervention, Referral to Treatment (SBIRT)

Dr. Michael O'Neil "Safe Prescribing for Patients with Substance Abuse Disorder"

Minnesota Recovery Connection

Have a question regarding a patient with Substance Use Disorder? Contact Dr. William Kane, DDS, MBA, mentor, Provider's Clinical Support System for Opioid Therapy <u>here.</u>

MDA Acute Orofacial Pain Assessment and Opioid Prescribing Protocol

The *MDA Acute Orofacial Pain Assessment and Opioid Prescribing Protocol* has been reviewed and approved for distribution by the Minnesota Dental Association Opioid Task Force, dentist and medical reviewers and the Board of Trustees of the Minnesota Dental Association.

This protocol may be reviewed on a routine basis and new reviewer comments and evidence based recommendations will be assessed and implemented into the protocol as necessary. The comprehensive review provides information to the work group for such issues as content update, improving clarity of recommendations, implementation suggestions and more. Please email any comments or suggestions to <u>mhodzic@mndental.org</u>.

References

American Association of Endodontics. <u>A "3D' Approach for Treating Acute Pain.</u> *Endodontics* 2015; Winter: 1-5.

American Association of Endodontics. <u>Management of Acute Pain.</u> *Endodontics* 1995; Spring/ Summer: 1-4.

Cairns B, Kolta A, Whitney E, et al. <u>The Use of Opioid Analgesics in the Management of Acute and</u> <u>Chronic Orofacial Pain</u>. *J Can Dent Assoc* 2014; *80: e49.* (Meta- Analysis).

Cannon, P. N. (2016). What is this Prescription Monitoring Program About? Read on and Pay Attention! *Northwest Dentistry*,95(2), 41.

Dar- Odeh N, Abu-Hammad O, Al- Omiri M et al. <u>Antibiotic prescribing practices by dentists: a</u> <u>review.</u> Ther Clin Risk Manag 2010; 6:301-306. (Meta- Analysis).

Denisco RC, Kenna GA, O'Neil MG et al. <u>Prevention of prescription opioid abuse: the role of the dentist.</u> *J Am Dent Assoc* 2011; 142(7):800-10. (Meta- Analysis).

Donaldson M, Goodchild J. <u>Appropriate analgesic prescribing for the general dentist.</u> *General Dentistry* 2010; 291-297. (Meta- Analysis).

Isha C, Seth N, Rana AC, Surbhi, G. <u>An Update on NSAID's for Post Operative Dental Pain</u> <u>Management.</u> *International Pharmaceutica Sciencia* 2012; 2(3):7-12. 9. (Low Quality Evidence).

Laskin D. <u>Application of current pain management concepts to the prevention and management of postoperative pain.</u> *J Am Dent Assoc* 2013; 144:284-86. (Low Quality Evidence).

Lodi G, Figini L, Sardella A, et al. <u>Antibiotics to prevent complications following tooth extractions</u>. Cochrane Database Systematic Review 2012; (2): CD003811. (High Quality Evidence).

Menhinick KA, Gutmann JL, Regan JD, et al.

The efficacy of pain control following nonsurgical root using ibuprofen or a combination of ibuprofen and acetaminophen in a randomized, double-blind, placebo-controlled study. *Int Endod J* 2004; 37:531-41. (Low Quality Evidence).

Moore PA, Hersh EV. <u>Combining ibuprofen and acetaminophen for acute pain management after</u> <u>third molar extractions: translating clinical research to dental practice.</u> *J Am Dent Assoc* 2013; 144:898-908. (Meta- Analysis).

Nolting, F. W., & Anderson, B. (2015). Recognize the Warning Signs of Opioid Misuse and Diversion. *Northwest Dentistry*,94(5), 41-43.

Nolting, F. W., Anderson, B., & Lutz, A. M. (2016). The Prescription Monitoring Program (PMP): The How and Why You Should Do It Today. *Northwest Dentistry*,*95*(1), 32-34. Ong, C, Seymour R.A. <u>Pathogenesis of Postoperative Oral Surgical Pain</u>. *Anesth Prog* 2003; 50:5-17. (Meta-Analysis).

Pedersen, N., (2015). The Changing face of Heroin Addiction. *Northwest Dentistry*,94(1), 14-17.

Hooten M, Thorson D, Bianco J, Bonte B, Clavel Jr A, Hora J, Johnson C, Kirksson E, Noonan MP, Reznikoff C, Schweim K, Wainio J, Walker N. Institute for Clinical Systems Improvement. Pain: Assessment, Non-Opioid Treatment Approaches and Opioid Management. Updated September 2016.

Weil K, Hooper L, Afzal Z, et al. <u>Paracetamol for pain relief after surgical removal of lower wisdom</u> <u>teeth</u> . Cochrane Database Syst Rev 2007 ; (3):CD004487. (High Quality Evidence)

Wells L, Drum M, Nusstein J, et al. <u>Efficacy of Ibuprofen and Ibuprofen/Acetaminophen on</u> <u>Postoperative Pain in Symptomatic Patients</u>. *Journal of Endodontics* 2011; 37:1608-12. (Low Quality Evidence).